Advances in Bioresearch Adv. Biores., Vol 9 (5) September 2018: 54-65 ©2018 Society of Education, India Print ISSN 0976-4585; Online ISSN 2277-1573 Journal's URL:http://www.soeagra.com/abr.html CODEN: ABRDC3 DOI: 10.15515/abr.0976-4585.9.5.5465

ORIGINAL ARTICLE

Odonata (Dragonfly and Damselfly) diversity of Howrah District, West Bengal, India

Saurav Dwari * and Amal Kumar Mondal

Vidyasagar University, Plant Taxonomy, Biosystematics and Molecular Taxonomy Laboratory, Department of Botany and Forestry, Midnapore-721 102, West Bengal, India Corresponding author E-mail: saurav.dwari@gmail.com

ABSTRACT

A continuous survey was carried out on order Odonta (Dragonfly and Damselfly) of Howrah District, West Bengal, India as no previous exclusive study of District was available. We present a list of 54 Odonata species from this District which contains 35 species of Dragonflies (Anisoptera) from 4 families and 19 species of Damselflies (Zygoptera) from 3 families. Among 54 Odonata species four species are newly recorded from the area, viz., Macrogomphus annulatus (Selys, 1854), Orthetrum luzonicum (Brauer, 1868), Mortonagrion aborense Laidlaw, 1914 and Lestes viridulus Rambur, 1842. The most dominant family is Libellulidae followed by Coenagrionidae, Aeshnidae and Gomphidae, Lestidae, Platycnemididae and Macromiidae.

Key words: Anisoptera, Zygoptera, Libellulidae, Coenagrionidae, Aeshnidae.

Received 12.05.2018

Revised 11.06.2018

Accepted 13.08.2018

How to cite this article:

Saurav Dwari and Amal Kumar Mondal. Odonata (Dragonfly and Damselfly) diversity of Howrah District, West Bengal, India. Adv. Biores. Vol 9 [5] September 2018: 54-65.

INTRODUCTION:

Odonata, an order of most ancient, medium to large sized flying insects, includes dragonflies and damselflies [1]. They are commonly found in forest, range land, crop lands, grass lands, near streams and rivers and are one of the leading groups of aquatic and terrestrial insects [2]. Being primarily aquatic, their biology is closely allied to specific aquatic habitats [3]. Dragonflies and damselflies have been widely used as indicators of environmental quality in aquatic ecological units [4]. Odonata play a key role in the food web as predators both as larvae and as adults [5]. From all over the world approximately 6000 species and subspecies to 630 genera in 28 families are identified [6]. In 3 volumes of Fauna of British India 536 species of Odonates has been mentioned from British India by Fraser [7, 8, 9]. India represented by 499 species and subspecies of Odonata among 139 genera in 17 families [10]. Afterward 499 species, 488 species documented from India [11, 12]. Selys was the pioneer worker and first reported about Odonata from Kolkata [13] and afterward several workers studied on diverse fields of Odonatatology from Kolkata. In the middle of 1970 Mitra et al. documented 22 species of Odonates from Kolkata [14]. After that Ram et al. worked on Kolkata and surroundings and they were able to recorded 50 species [15]. However Mitra further documented 44 species of Odonata from Kolkata [16]. With the using of 48 species recorded from Kolkata and Howrah Srivastava & Sinha reported 178 Odonata species from West Bengal soon after Gupta et al. documented 58 species from Kolkata [17, 18]. Ultimately Mitra documented in general 65 species from Kolkata and Howrah [19]. Last of all from Kolkata and surrounding (Howrah and Hoogly) 53 species were recorded by Dawn however 80 species were listed by him using the previous literatures [20]. The present study carried out to document Odonata diversity of entire Howrah district.

MATERIAL AND METHODS

Study Area

Howrah is a small district (467 km²) of the West Bengal situated southern part of this state (Figure 1). The Howrah district located between $22^{\circ}48'$ N and $22^{\circ}12'$ N latitudes and between $88^{\circ}23'$ E and $87^{\circ}50'$ E

longitudes. Rupnarayan River and Bhagirathi-Hooghly River boundary are the west and east borderline of this district whereas Bally canal and Damodar River are situated at the north-east and north-west boundary. Annual average rainfall is 1461 millimeter and temperature varies between 9-42°C.

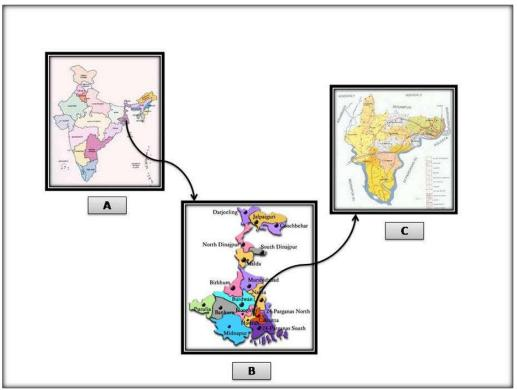


Fig. 1 Study area [India (A), West Bengal (B), Howrah District (C)]

Sampling techniques and species identification

District Howrah was assessed for Odonata diversity during April, 2012 to August, 2017 through various transect methods. In this method 4 permanent 300 m line transects was setup in each block (15) of this district for line transects. The different natural habitats within the study area are also represented (Figure 2). By using these transects walked once a month to follow Pollard Walk Method for documenting the odonates [21, 22]. Ponds and lakes were surveyed through belt transect methods. A slow 180 degree visual sweep was carrying out during walking through transects. Documentation were done throughout the year and data were collected according to three major seasons viz., summer (March to May), monsoon (June to October), and post monsoon (November to February). Collection of samples was avoided to the extent possible. Generally photographic documentation was done. Photographs were taken using Cannon EOS 550D with 18-55 mm lens. Identification of Odonata species was done with the help of these authentic literatures [7, 8, 9, 19, 23, 24, 25]. Systematic arrangement and the taxonomy followed in the checklist from Subramanian [24, 26] and common names after Nair [25].

Data analysis:

Data analyses were performed by PAST software Version 3.02 [27]

a. Measurement of diversity

The type of diversity used here is α - diversity which is the diversity of species within a community or habitat. The diversity index was calculated by using the Shannon – Wiener diversity index [28]

Diversity index = H = – \sum Pi In Pi, where Pi = S / N

S = number of individuals of one species

N = total number of all individuals in the sample

In = logarithm to base e

b. Measurement of species richness

Margalef's index was used as a simple measure of species richness [29]]

Margalef's index = (S – 1) / In N

S = total number of species

N = total number of individuals in the sample

In = natural logarithm

c. Dominance and Simpson Index

 $D = \sum (ni/n)^2$ where ni is number of individuals of taxon i.

Dominance = 1-Simpson index. Ranges from 0 (all taxa are equally present) to 1 (one taxon dominates the community completely).

Simpson index 1-D. Measures 'evenness' of the community from 0 to 1. Dominance and Simpson indices are often used interchangeably.

d. Species Accumulation Curve

Species accumulation curve is a move towards by plotting the cumulative number of species recorded against the sampling years (2012-2017). From the year 2012, the species accumulation curve of whole district sampled individually, increased from 2012 to 2016 sampling through the number of new records added slowly but after 2016 number of new records were same in 2017.

e. PCA (Principle Component Analysis) and PCO (Principle Coordinates Analysis)

Principal components analysis (PCA) finds hypothetical variables (components) accounting for as much as possible of the variance in your multivariate data [30, 31]. Two variables were choosing based on higher variance and eigenvalue scale. Density was plotted as component 1 and frequency was plotted on component 2.

RESULT

A total of 54 species of Odonata (Table1) belonging to 35 species were from sub order Anisoptera (Dragonflies) and 19 species were from sub order Zygoptera (Damselflies) were recorded from the district Howrah, West Bengal, India. 35 species of sub order Anisoptera belonging to the families Aeshnidae, Gomphidae, Libellulidae and Macromiidae. In case of sub order Zygoptera 19 species were recorded belonging to the families Coenagrionidae, Lestidae and Platycnemididae (Figure 3). Species composition was highest in the family Libellulidae 27 (50%) followed by the family Coenagrionidae 13 (24.07%), Aeshnidae 4 (7.40%), Gomphidae 3 (5.55%), Lestidae 3 (5.55%), Platycnemididae 3 (5.55%) and Macromiidae 1 (1.85%) (Figure 4). Species accumulation curve is represented in the figure 5. Measurements of diversity related indices are represents in the table 2. Principal component analysis (PCA) of odonates of Howrah district, West Bengal based on Density and Frequency data (these two variables are taken based on higher Variance and Eigenvalue scale) are presented in figure 6. On both the cases, X axis (component 1) i.e. Density and on the Y axis (component 2) i.e. Frequencies are plotted which show similarities between different species. Observed odonates were photographed by Canon EOS 550 D with EFS 18-55 mm lens represented in the figure 7- figure 10.

Sl No.	Common name	Scientific name	Status			
Suborder : Anisoptera						
Family	Family: Aeshnidae					
1	Blue-Tailed Green Darner	Anax guttatus (Burmeister, 1839)	C			
2	Rusty Darner	Anaciaeschna jaspidea (Burmeister, 1839)	R			
3		Gynacantha sp.	U			
4	Brown darner	<i>Gynacantha dravida</i> Lieftinck, 1960	R			
Family	Family: Gomphidae					
5	Common Clubtail	Ictinogomphus rapax (Rambur, 1842)	VC			
6	Deccan Bowtail	Macrogomphus annulatus (Selys, 1854)	R			
7	Common Hooktail	Paragomphus lineatus (Selys, 1850)	R			
Family	Family: Libellulidae					
8	Trumpet Tail	Acisoma panorpoides (Rambur,1842)	VC			
9	Scarlet Marsh Hawk	Aethriamanta brevipennis (Rambur, 1842)	VC			
10	Rufous-Backed Marsh Hawk	Brachydiplax chalybea (Brauer, 1868)	VC			
11	Little Blue Marsh Hawk	Brachydiplax sobrina (Rambur, 1842)	VC			
12	Emerald Flanked Marsh Hawk	Brachydiplax farinosa (Krüger, 1902)	С			
13	Ditch Jewel	Brachythemis contaminata (Fabricus,1793)	VC			
14	Granite Ghost	Bradinopyga geminata (Rambur, 1842)	С			
15	Rudy Marsh Skimmer	Crocothemis servilia (Drury,1773)	VC			
16	Ground Skimmer	Diplocodes trivialis (Rambur,1842)	VC			
17	Asiatic Bloodtail	Lathrecista asiatica (Fabricius, 1798)	U			

Table - 1: List of Odonta (Dragonfly and Damselfly) fauna of Howrah district (West Bengal, India) during2012 to 2017

18	Estuarine Skimmer	Macrodiplax cora (Brauer, 1867)	С
19	Fulvous Forest Skimmer	Neurothemis fulvia (Drury, 1773)	VC
20	Pied Paddy Skimmer	Neurothemis tullia (Drury,1773)	VC
21	Tri Coloured Marsh Hawk	Orthetrum luzonicum (Brauer, 1868)	R
22	Crimson Tailed Marsh Hawk	Orthetrum pruinosum (Burmeister, 1839)	С
23	Green Marsh Hawk	Orthetrum sabina (Drury, 1770)	VC
24	Wandering Glider	Pantala flavescens (Fabricius, 1798)	VC
25	Yellow Tailed Ashy Skimmer	Potamarcha congener (Rambur, 1842)	VC
26	Rufous Marsh Glider	Rhodothemis rufa (Rambur, 1842)	VC
27	Common Picture Wing	Rhyothemis variegata (Linnaeus, 1763)	VC
28	Red Marsh Trotter	Tramea basilaris (Palisot de Beauvois, 1807)	С
29	Black Marsh Trotter	Tramea limbata (Desjardins, 1832)	U
30	Crimson Marsh Glider	Trithemis aurora (Burmeister, 1839)	С
31	Long Legged Marsh Glider	Trithemis pallidinervis (Kirby,1889)	VC
32	Coral-Tailed Cloud Wing	Tholymis tillarga (Fabricius, 1798)	VC
33	Greater Crimson Glider	Urothemis signata (Rambur, 1842)	VC
34	Brown Dusky Hawk	Zyxomma petiolatum Rambur, 1842	VC
Family	: Macromiidae		
35	Common torrent hawk	Epophthalmia vittata Burmeister, 1839	U
Subord	ler: Zygoptera		
Family: Coenagrionidae			
36	Indian Hooded Dartlet	Agriocnemis kalinga Nair and Subramanian, 2015	VC
37	Milky Dartlet	Agriocnemis lacteola Selys, 1877	С
38	Pigmy Dartlet	Agriocnemis pygmaea (Rambur, 1842)	VC
39	Orange-Tailed Marsh Dart	Ceriagrion cerinorubellum (Brauer, 1865)	VC
40	Coromandel Marsh Dart	Ceriagrion coromandelianum (Fabricius, 1798)	VC
41	Azure Dartlet	Amphiallagma parvum Selys, 1876	С
42	Golden Dartlet	Ischnura aurora (Brauer, 1865)	VC
43	Senegal Golden Dartlet	Ischnura senegalensis (Rambur, 1842)	VC
44		Mortonagrion aborense Laidlaw, 1914	LC
45	Three-Lined Dart	Pseudagrion decorum (Rambur, 1842)	VC
46	Blue Dart	Pseudagrion microcephalum (Rambur, 1842)	С
47	Saffron-Faced Blue Dart	Pseudagrion rubriceps Selys, 1876	VC
48		Pseudagrion spencei Fraser, 1922	С
Family	: Lestidae		
49	Emerald Spreadwing	Lestes elatus Hagen in Selys, 1862	R
50	Brown Spreadwing	Lestes umbrinus Selys, 1891	LC
51	Emerald-Striped Spreadwing	Lestes viridulus Rambur, 1842	R
Family: Platycnemididae			
52	Pied Bush Dart	Pseudocopera ciliata (Selys, 1863)	VC
53	Yellow Bush Dart	Copera marginipes (Rambur, 1842)	U
54	Black Marsh Dart	Onychargia atrocyana (Selys, 1865)	VC
Very Common (>50), C. Common (20-50), U. Uncommon (5-20), LC. Locally Common (Commo			

[VC: Very Common (>50), C: Common (20-50), U: Uncommon (5-20), LC: Locally Common (Common in particular area), R: Rare (<5)]

Table 2: Measuremen	ts of diversit	y related indices

SL. No.	Diversity related indices	Calculated result
1	Taxa_S	54
2	Simpson_1-D	0.9744
3	Dominance_D	0.0255
4	Shannon_H	3.765
5	Evenness_e^H/S	0.7996
6	Margalef	6.783


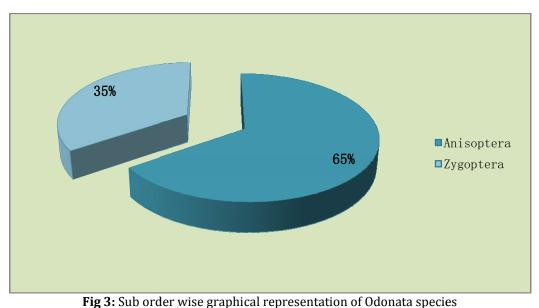


Figure 2: Habitats of Odonates in Howrah District, West Bengal, India A) Amta 2 Block B) Shyampur II Block C) Udaynarayanpur Block D) Bagnan I Block E) Domjur Block F) Panchla Block G) Shyampur I Block D) Uluberia I Block E) Sankrail Block



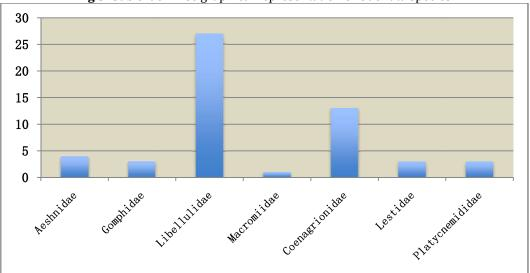
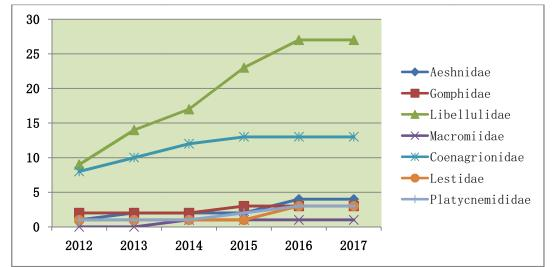
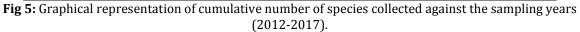


Fig 4: Family wise graphical representation of Odonata species





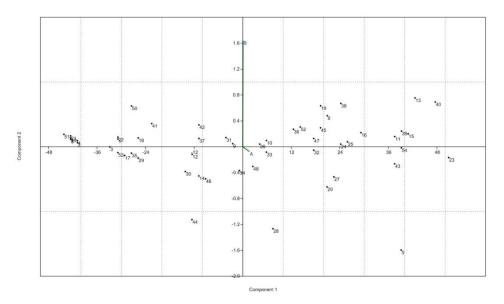


Fig 6: PCA (Principle component analysis) of species of Mantids created through PAST software. (Used characters: Number of individuals, density and frequency).



Figure 7: A) Anax guttatus B) Anaciaeschna jaspidea C) Gynacantha sp. D) Gynacantha dravida E) Ictinogomphus rapax F) Macrogomphus annulatus G) Paragomphus lineatus H) Acisoma panorpoides (Male) I) Acisoma panorpoides (Female) J) Aethriamanta brevipennis K) Brachydiplax chalybea L) Brachydiplax sobrina (Male) M) Brachydiplax sobrina (Female) N) Brachythemis contaminata (Male) O) Brachythemis contaminata (Female) P) Bradinopyga geminata



Figure 8: A) Crocothemis servilia (Male) B) Crocothemis servilia (Female) C) Diplocodes trivialis (Male) D) Diplocodes trivialis (Female) E) Lathrecista asiatica F) Macrodiplax cora G) Neurothemis fulvia (Male) H) Neurothemis fulvia (Female) I) Neurothemis tullia (Male) J) Neurothemis tullia (Female) K) Orthetrum luzonicum L) Orthetrum pruinosum M) Orthetrum sabina N) Pantala flavescens O) Potamarcha congener P) Rhodothemis rufa

DISCUSSION

The results collected so far clearly indicate that the overall diversity of odonates in this district is quite good as in Howrah major forests and protected areas are absent and density of human population is high. Four species viz. *Macrogomphus annulatus* (Selys, 1854), *Orthetrum luzonicum* (Brauer, 1868), *Mortonagrion aborense* Laidlaw, 1914 and *Lestes viridulus* Rambur, 1842 were recorded for the first time from this District. *Lestes viridulus* were the first time reported from this District as well as South West Bengal. *Macrogomphus annulatus* and *Orthetrum luzonicum* were previously recorded only from Asansol - Durgapur region of South West Bengal [32]. *Mortonagrion aborense* was previously recorded only from coastal region of South West Bengal [33]. *Trithemis aurora* Burmeister (1839) was first time recorded by Srivastava and Sinha and reported from Kolkata and Surroundings by Dawn [17, 20]. *Macrogomphus annulatus* are Data Deficient (DD) species according to IUCN (ver) as well as Rare (R) species of this District. *Lestes umbrinus* Selys, 1891 is another Data Deficient (DD) species, locally common in this district. *Mortonagrion aborense* is an uncommon species on the basis of whole district but

locally common in Bagnan I, Amta I and Amta II blocks. Status of *Agriocnemis kalinga* is Not Evaluated (NE) by IUCN (ver) though it is a Very Common (VC) species of this District.




Figure 9: A) Rhyothemis variegata (Male) B) Tramea basilaris C) Tramea limbataD) Trithemisaurora E) Trithemis pallidinervis F) Tholymis tillarga (Male) G) Urothemis signata (Male) H) UrothemisSignata (Male) I) Zyxomma petiolatum (Male) J) Zyxomma petiolatum (Female) K) Copula ofEpophthalmia vittata L) Agriocnemis kalinga (Male)M) Agriocnemis kalinga (Female) N) AgriocnemisSignata (Female) N) AgriocnemisIacteola O) Agriocnemis pygmaeaP) Ceriagrion cerinorubellum

Rests of species are Least Concern (LC) by IUCN (Ver.) but Rare (R) species of study area were *Anaciaeschna jaspidea, Paragomphus lineatus, Orthetrum luzonicum, Lestes elatus* and *Lestes viridulus.* One species of genus *Gynacantha* was also recorded which does not identified in species level due to poor quality of picture. Gynacantha bayadera was documented from south West Bengal ^[34]. Uncommon (U) species of this District were *Gynacantha* sp., *Lathrecista asiatica, Tramea limbata, Epophthalmia vittata, Mortonagrion aborense* and *Copera marginipes.* The studies reveal that high species richness and evenness and low dominance at study area. The biodiversity (diversity index, species richness and evenness) of Odonata fauna in Howrah district, West Bengal is mainly due to the presence of many water bodies as water plays an important role for the early stages of odonates and also presence of bushy

vegetation which are important suppliers of food materials of adult odonates. PCA analysis shows that species with similar distributional pattern are come into the same coordinate. Species accumulation curve is represented in the fig 5. The species accumulation curve of whole district sampled individually increased from 2013 to 2016 sampling through the number of new records added slowly but after 2016 number of new records were same in 2017. Rapid development, human colonization and industrialization are the potential causes of declining Odonata species richness, diversity and abundance in this district.




 Figure 10: A) Ceriagrion coromandelianum B) Amphiallagma parvum C) Ischnura aurora D) Ischnura senegalensis E) Mortonagrion aborense (Male) F) Mortonagrion aborense (Female) G) Pseudagrion decorum H) Pseudagrion microcephalum I) Pseudagrion rubriceps]) Pseudagrion spencei K) Lestes elatus L) Lestes umbrinus M) Lestes viridulus N) Pseudocopera ciliata O) Copera marginipes P) Onychargia atrocyana

ACKNOWLEDGEMENT

Authors would like to express our heartfelt indebtedness to Mr. Prosenjit Dawn, former JRF of Zoological Survey of India and Assistant Professor of Zoology, Shyampur Siddheswari Mahavidyalaya, Howrah for his identification help, inputs and pre review. We would like to thanks Debarun Patra for overall study, Himadri Banerjee for providing good photograph of Rusty Darner, Rikhi Banerjee for Brown Darner, Rajib Dey for Black Marsh Trotter and Amlan Mitra for Golden dartlet. We would also want to convey our

gratitude to the honorable Dr. Sanjukta Mondal (Parui), WBES, HOD, Co-ordinator DST-BOOST-WB and Associate Professor, Post Graduate Department of Zoology, Lady Brabourne College, Kolkata-700017, West Bengal, India, for her consistence help during our study period. Also like to express our gratitude to UGC for their laboratory support in the form of DRS-SAP (Phage II) [2011-2016]. Special thanks to Subhadeep Chowdhury for the statistical analysis and Anirban Ray for the English language review to prepare of manuscript. Authors would like to express thanks to all research scholars of Plant Taxonomy, Biosystematics and Molecular Taxonomy laboratory.

REFERENCES

- 1. Rehen, A. C. (2001). Phylogenetic analysis of higher-level relationship of Odonata. System. Entomology, 28: 181.
- 2. Mitra, T. R. (1999). Geographical distribution and zoogeography of Odonata (Insecta) of Meghalaya, India. *Rec. Zool. Surv. India. Occ. Pap*, 170: 1-63.
- 3. Andrew, R. J., Subramanian, K. A.& Tiple, A. D. (2009). *A Handbook on Common Odonates of Central India*. South Asian Council of Odonatology, pp 65.
- 4. Chovanec, A. & Waringer, J. (2001). Ecological integrity of river-floodplain systems- assessment by dragonfly surveys (Insecta: Odonata). *Reg. Rivers.: Res. Manag*, 17:493-507.
- 5. Benke, A. C. (1976). Dragonfly production and prey turnover. *Ecology*, 57:915-927.
- 6. Tsuda, S. (1991). A distributional list of world Odonata, Osaka.
- 7. Fraser, F. C. (1933). *The Fauna of British India including Ceylon and Burma*. Odonata. Vol. I. Taylor and Fancis Ltd., London.
- 8. Fraser, F. C. (1934). *The Fauna of British India including Ceylon and Burma*. Odonata. Vol. I. Taylor and Fancis Ltd., London.
- 9. Fraser, F. C. (1936). The Fauna of British India including Ceylon and Burma. Odonata. Vol. I. Taylor and Fancis Ltd., London.
- 10. Prasad, M. & Varshney, R. K. (1995). A check list of the Odonata of India including data on larval studies. *Oriental Insects*, 29:385-428.
- 11. Mitra, T. R. (2005). Evolutionary Adaptations in morphology and ecology of Tholymis tilliyard (Fabricius) and Bradinopyga germinate (Rambur) (Insecta: Odonata). *Records of Zoological Survey of India*, 104: 300.
- 12. Subramanian, K. A. & Babu, R. (2017). *Checklist of Odonata (Insecta) of India*. Zoological Survey of India. Version 3.0. <u>www.zsi.gov.in</u>. pp. 51.
- 13. Selys, L. E. D. (1891). Odonates in 'Viaggio Di Leonardo Fea in Birmania e Regional Viccine. *Annali. Mus. civ. Stor. nat. Giacomo Doria*, 2(10): 433-518.
- 14. Mitra, T. R., Lahiri, A. R. & Raychaudhury, D. N. (1976). *Remarks on Dragonflies (Odonata: Anisoptera) of Calcutta*, Third All India Congress of Zoology, PP 64.
- 15. Ram, R., Srivastava, V. D. & Prasad, M. (1982). Odonata (Insecta) Fauna of Calcutta and surroundings. *Records of Zoological Survey of India*, 80:169-196.
- 16. Mitra, T.R. (1983). A List of the Odonata of Calcutta. Entomologist's Monthly Magazine, 119:29-31.
- 17. Srivastava, V. D. & Sinha, C. (1993). *Odonata fauna of West Bengal*, State Fauna Series. Part 4, Zoological Survey of India, Kolkata, pp. 51-168.
- 18. Gupta, I. J., De, M. L. & Mitra, T. R. (1995). Conspectus of Odonata Fauna of Calcutta, India. *Records of Zoological Survey of India*, 95(1-2):107-121.
- 19. Mitra, T. R. (2002). Geographical distribution of Odonata (Insecta) of Eastern India. *Records of Zoological Survey* of India, 19(1):1-208.
- 20. Dawn, P. (2014). Taxonomic study of Odonata [Insecta] in Kolkata and surroundings, West Bengal, India. *Journal of Entomology and Zoology Studies*, 2(3): 147-152.
- 21. Pollard, E. & Yates, T. J. (1993). Monitoring Butterflies for Ecology and Conservation. Chapman and Hall. London.
- 22. Pollard, E. (1977). A method for assessing changes in the abundance of butterflies. *Biological Conservation*, 12:115–153.
- 23. Subramanian, K. A. (2005). *India A lifescape, Dragonflies of India A field guides*. Vigyan Prasar. India Offset Press, New Delhi.
- 24. Subramanian, K. A. (2009). A Checklist of Odonata of India. Zoological Survey of India
- 25. Nair, M. V. (2011). *Dragonflies & Damselflies of Orissa and Eastern India.* Wildlife Organization, Forest & Environment Department, Government of Orissa, pp 1-243.
- 26. Subramanian, K. A. (2014). *Checklist of Odonata (Insecta) of India*. Zoological Survey of India. Version 2.0. www.zsi.gov.in. pp.31.
- 27. Hammer, Ø., Harper, D. A. T. & Ryan, P. D. (2001). *PAST: Paleontological Statistics Software Package for Education and Data Analysis*, Palaeontologia Electronica, 4(1): 9pp.
- 28. Shannon, C. E. & Wiener W. (1949). *The mathematical theory of communication*. Urbana, University of Illinois Press, pp 177.
- 29. Margalef, R. (1958). *Temporal succession and spatial heterogeneity in phytoplankton. In: Perspectives in Marine biology*, Buzzati-Traverso (ed.), Univ. Calif. Press, Berkeley, pp 323-347.
- 30. Davis, J. C. (1986). Statistics and Data Analysis in Geology, John Wiley & Sons.
- 31. Harper. D.A.T. (1999). Numerical Palaeobiology, John Wiley & Sons.

- 32. Nayak, A. K. & SinghaRoy, U. (2016). An Observation on the Odonata Fauna of the Asansol-Durgapur Industrial area, Burdwan, West Bengal, India. *Journal of Threatened Taxa*, 8(2): 8503-8517.
- 33. Payra, A. & Tiple, A. D. (2016). Notes on the Occurrence O Mortonagrion aborense Laidlaw, 1914 (Odonata: Coenagrionidae) from Lower West Bengal, India. *Journal of Threatened Taxa*, 8(7): 9038-9041.
- 34. Patra, D., Roy, S. & Chowdhury, S. (2016). Diversity and abundance of Odonata fauna in Midnapore and surrounding areas, West Midnapore, West Bengal. *Journal of Entomology and Zoology Studies*, 4(6): 553-558.

Copyright: © **2018 Society of Education**. This is an open access article distributed under the Creative Commons Attribution License, which permits unrestricted use, distribution, and reproduction in any medium, provided the original work is properly cited.