International Archive of Applied Sciences and Technology

Int. Arch. App. Sci. Technol; Vol 9 [4] December 2018 : 111-121 © 2018 Society of Education, India [ISO9001: 2008 Certified Organization] www.soeagra.com/iaast.html



DOI: .10.15515/iaast.0976-4828.9.4.111121

## Water Pollution due to Discharge of Industrial Effluents with special reference to Uttar Pradesh, India – A review

Upma Singh, Shikha Singh, Rishikesh K. Tiwari and Ravi S. Pandey\*

Biochemistry Laboratory, Department of Zoology, University of Allahabad,

Uttar Pradesh, India.

\* Corresponding Author's E-mail: rspandey2004@yahoo.com

### ABSTRACT

Rapid industrialization is a yardstick of development of a country; however, an increase in population growth affects it adversely. India, a developing country has a challenge of maintaining a balance between these and the environment. In India, there has been a fast growth in industrialization after independence. Uttar Pradesh is one of the highly populated states of the country. It has a large number of medium and large scaled industries by which effluents of complex and diversified nature are discharged causing in turn aquatic pollution. The present paper discusses the potential consequences of the impact of the industrial effluents on the biological system through the aquatic bodies in India, especially the U.P

*Key words:* Heavy metals; Human health; Industrial effluents; Physico-chemical parameters; Uttar Pradesh; Water Pollution.

Received 22/07/2018

Revised 20/08/2018

Accepted 09/09/2018

### Citation of this article

Upma Singh, Shikha Singh, Rishikesh K. Tiwari and Ravi S. Pandey. Water Pollution due to Discharge of Industrial Effluents with special reference to Uttar Pradesh, India – A review. Int. Arch. App. Sci. Technol; Vol 9 [4] December 2018. 111-121.

## INTRODUCTION

In India, though industrial revolution has facilitated the humans to advance further for the last two centuries, aquatic contamination by industrial discharges has been one of the critical issues of environmental concern. The advancement in science and technology resulted in the growth and spread of heavy industries which in turn caused industrial pollution. According to (1, 2) co-linearity in industrialization and population growth or the population catastrophe is the prime cause of expansion of industrialization and vice-versa (Figure 1). During series of processes, the water comes into contact with harmful chemicals, heavy metals, inorganic wastes and even organic sludge (3). These are either dumped into rivers or other water bodies which results in accumulation of high amount of industrial waste in them. This affects the status of our eco-system as well as the health of man, plants and animals.

Several incidences occurred throughout the world due to improper management or sheer accident leading to great damage to the ecosystem (Fig. 2). Oppau explosion (Germany), Chernobyl disaster (Ukraine), Halifax explosion (Canada), Benxihu colliery explosion (China) and the most disastrous one is Bhopal Gas Tragedy (India), are worst industrial/chemical hazards which caused violent death including side effects persisting till date (4, 5). Disposal of treated and untreated waste effluents from industries contain toxic metals and their chelates which contaminate nearby aquatic resources (6, 7).

Several factors contribute to the success in industries development, essential most being Labour force and natural resources. Uttar Pradesh has ample reserves of coal, dolomite and gems, diaspore, sulphur, magnesite pyrophallite, silica, sand and limestone due to which



**REVIEW ARTICLE** 

many industries have flourished. Agra and Kanpur are the two major production centres of leather and leather products. So, around 200 large as well as small scale industries are situated in Kanpur along Ganga river bank and is sole reservoir for collecting sludge generated by industries. Mathura Refinery is the sixth largest oil refinery in India. Mathura, Ghaziabad, Gautam Buddh Nagar, Kanpur, Lucknow, Sonebhadra, Mirzapur, Balrampur and Varanasi are other most industrious areas in the state.

### POLLUTION OF RIVERS IN UTTAR PRADESH DUE TO INDUSTRIALISATION:

Rivers are the chief contributor of human civilization. Ecologically, it helps in recharging ground water, controlling floods, supporting wild life and adaptation for climatic changes. Numerous tanneries, chemical plants, textile mills, distilleries, slaughterhouses, and hospitals prosper and flourish in a large number of industrial cities situated along the bank of the rivers where they cause pollution due to the discharge of untreated waste into it (8, 9). Ganges, the lifeline of the millions of Indians who live along its course caters their daily needs (10) however, presently this is highly polluted due to industrialization resulting in many hormonal and other physiological diseases (11-13). Approximately 210,000 tons of fly ash (containing toxic heavy metals such as lead and copper) from coal-based power plant was dumped in Kanpur in Pandu River, a tributary of Ganges (14). Industrial effluents accounts for about 12% of the total volume of effluents being discharged in the Ganges. Though a relatively low proportion they are a cause for major concern due to their toxic and non-biodegradable nature (15). Table-1 shows the recommended guidelines for permissible limits of physico-chemical parameters and heavy metals in water recommended by BIS 2009 (16) for sustenance of better and healthy life for flora and fauna as more than ninety fiveper cent of industries are established along the rivers or aquatic ecosystem (Fig. 3). Since the industries discharge their effluents throughout the year and deteriorate the water quality of the rivers, only some specific industries and their effluents characteristic are discussed below on account of their distribution in Uttar Pradesh (Table. 2).

S No.	Parameters	Unit	Minimum permissible limit	Maximum permissible limit	
1.	pН		6.5	8.5	
2.	Conductivity	μS cm <sup>-1</sup>	200	1000	
3.	Turbidity	NTU	1	5	
4.	Colour	TCU	5	15	
5.	Total Dissolve Solid	mg L-1	200	600	
6.	Dissolved Oxygen	mg L-1	3.5	5.0	
7.	Hardness	mg L-1	220	600	
8.	Nitrate	mg L-1	-	45	
9.	Sulphate	mg L-1	200	400	
10.	Phosphate	mg L-1	-	5	
11.	Chloride	mg L-1	250	1000	
12.	Alkalinity	mg L-1	200	600	
13.	Total Ammonia	mg L-1	-	0.5	
14.	Mercury	mg L-1	-	0.001	
15.	Arsenic	mg L-1	-	0.01	
16.	Cadmium	mg L-1	-	0.003	
17.	Lead	mg L-1	-	0.001	
18.	Iron	mg L-1	-	0.01	
19.	Copper	mg L-1	-	1.0	
20.	Chromium	mg L-1	-	0.05	

Table 1: Upper and lower permissible limit of some physico-chemical parameters and heavy					
metals in water BIS 2009 (16).					

Table 2: List of industries distributed in seventy-four districts of Uttar Pradesh and their	•				
major discharges responsible for deterioration of water quality.					

S	S Major components of Distribution (Distribution)							
No.	Industries	effluent/industrial waste	Distribution (Districts)	Ref.				
1.	Sugar	Sugar, Molasses, Alcohol and Heavy Metals	Devaria, Gorakhpur, Barabanki, Basti, Sitapur, Muzaffarnagar, Ghaziabad, Kanpur, Faizabad, Jaunpur.	(27, 28)				
2.	Paper and pulp	Chlorinated complex products, dibenzo-p-dioxin and benzofuran	Meerut, Saharanpur, Muzaffarnagar	(34, 35)				
3.	Aluminium	Heavy metals (Cd, Mn, Pb and Zn)	Renukoot	(75)				
4.	Chemical fertilizer	Ammonia, urea, heavy metals	Gorakhpur, Varanasi, Allahabad, Pratapgarh	(52)				
5.	Engineering (Heavy machines and spares)	NA	Naini					
6.	Cycle	NA	Kanpur, Agra, Varanasi,					
7.	Glass	Chloride, Fluoride, Heavy metals (Iron, Chromium, Cadmium and Nickel)	Firozabad, Naini, Shikohabad	(57, 58)				
8.	Leather	Acids, alkalis, chromium salts, tannins, solvents, sulfides, dyes, heavy metals etc.	Kanpur, Agra	(76)				
9.	Plastic	Polyolefins and polyethylene terephthalate (PET)	Kanpur, Varanasi	(77)				
10.	Petrochemical	Polycyclic and aromatic hydrocarbons, phenols, metal derivatives, surface-active substances, sulphides, naphthylenic acids and other chemicals	Lucknow	(78_				
11.	Textile	Dyes and pigments, presence of detergents and surfactants	Kanpur, Allahabad, Noida, Ghaziabad, Lucknow, Agra, Saharanpur, Gorakhpur Modinagar, Varanasi, Rampur.	(20)				
12.	Thermal-power plant	Coal dust, CO <sub>2</sub> , fly ash, chlorinated water, heavy metal residues (Hg, Bi, As, Cr, Cu, Pb)	Unchahar, Rihandnagar, Shahjahanpur, Jhansi, Aligarh, Renusagar, Obra, Anpara	(65, 66)				

## IMPACT OF INDUSTRIAL EFFLUENTS ON HUMAN HEALTH:

Industrial discharges are the major sources of aquatic pollution. Depending on type of industry, various types of pollutants are released into the environment directly (industrial outlets) or indirectly (domestic sewages) due to various anthropogenic activities which in turn may pose serious threat to human health. Wastewater released from various industries has high concentration of organic pollutants, toxic components such as heavy metals, pesticides, polychlorinated biphenyls (PCBs), dioxins, poly-aromatic hydrocarbons (PAHs), petrochemicals, phenolic components etc. These are harmful for surrounding water bodies, human health and aquatic life if discharged directly into the aquatic medium (17). When industrial effluent containing heavy metals (Cr, Pb, Hg, Ni, Cu, Zn, As, Cd etc.) reaches into the aquatic ecosystem, its biomagnifications takes place through food chain. Progress in toxicology has advanced our knowledge regarding the excessive accumulation of heavy metals and their adverse impacts on human health including developmental retardation, cancer, kidney damage, endocrine disruption, immunological disorders (autoimmunity) and even death (18).

## TEXTILE INDUSTRIAL EFFLUENT AS SOURCE OF WATER POLLUTION:

In India, textile industry is considered as an important source of income as well as cause of pollution, during series of processes it consumes and generates ample quantity of

water/effluents (containing dyes, heavy metals, organic and inorganic wastes), fuel and variety of chemicals (19). It was observed that the textile effluents are highly coloured due to presence of dyes/pigments, detergents and surfactants in effluent deteriorates the quality of receiving medium and impose threat to inhabitants (20).

Manikandan et al (21) has reported that textile industry effluent discharge was turbid and coloured, loaded with organic and inorganic constituents, hardness (due to higher concentration of sulphate, chloride, calcium and magnesium), alkalinity, pH, conductivity and low BOD/COD ratio which indicate the presence of large proportion of non-biodegradable organic matter being unsuitable for direct discharge in aqueous bodies without treatment. Similar reports also suggested that the values of most hydrobiological parameters were higher than the permissible ranges in drinking water, thereby rendering the aquatic bodies polluted and unfit for agriculture, domestic and habitat for aquatic species (22, 23). Industrial activities like electro plating, metal cleaning and dyeing processing, cement, and leather tanning are the major sources for releasing chromium (particularly chromium sulphate) and aromatic amines into the environment, having carcinogenic effect on human health (24).

## SUGAR INDUSTRY EFFLUENTS AS SOURCES OF WATER POLLUTION:

Uttar Pradesh is the traditional producer of sugar and has the second rank with approximately 105 sugar industries producing more or less 1.1 million tons of sugar annually out of total 380 factories distributed in India producing 4.1 million tons of sugar produced annually (25). Beside the main product, Sugar, the mill also generates various byproducts which pose significant impact on the environment. Sugar mill effluent generated in various steps release molasses, alcohol, many by-products and liquid wastes as major pollutants for the local rivers and lakes (26 - 28).

In India, use of phosphoric acid and sulphur dioxide during clarification of sugar cane juice is the main cause for the occurrence of algal bloom which subsequently colours this dark and increases BOD, COD, suspended solids (SS), unpleasant odour and heavy metals (Fe, Cu, Zn, Mn, Pb) (29). High value of COD indicates the high organic load due to recalcitrance of chemicals that have escaped biodegradation (30). Further these heavy metals present in aquatic ecosystem may accumulate in fish and enter into human metabolism through their consumption and results in bioaccumulation (31).

## PAPER AND PULP INDUSTRIAL EFFLUENT AS SOURCES OF WATER POLLUTION:

Paper and kraft mill effluent is the highly polluted one as it utilizes a huge amount of lignocellulosic materials and water during manufacturing processes and thus chlorinated complexed byproducts like trichlorophenol, trichloroguicol, dichlorophenol, dichloroguicol, pentachlorophenol, dibenzo-p-dioxin and benzofuran become the main components of the effluent (32 - 34) which are responsible for higher biological and chemical oxygen demand (35); out of which dioxins accumulate in fatty tissue of animals exposed to paper mill effluents creating and reached to humans by food chain and causes reproductive and developmental problems, damage the immune system, interfere with hormones and also cause cancer (36).

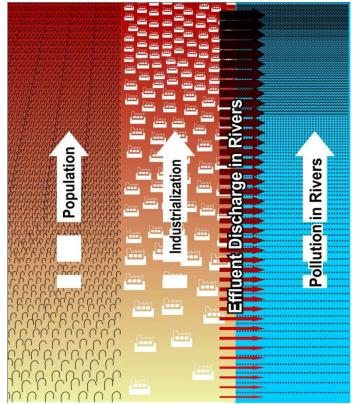
A high value of physico-chemical parameters like colour, pH, suspended solid, BOD and COD in the treated effluent as per Indian Standards was observed by Bhatnagar (37). Similar findings by other workers corroborate the cause of pollution of aquatic bodies due to paper and kraft mill effluents (38 - 41).

# CHEMICAL FERTILIZER INDUSTRIAL EFFLUENT AS SOURCES OF WATER POLLUTION:

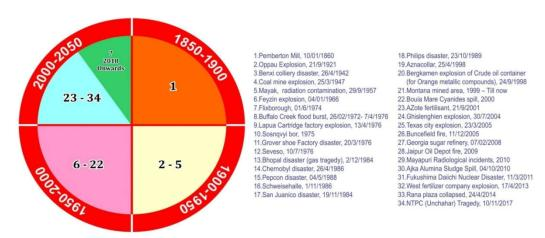
India is the world's second largest consumer of fertilizers followed by China. The Indian fertilizer industry meets 80 percent of its Urea fertilizer needs (42). Effluent from fertilizer industry contains highly toxic chemicals that may pollute the aquatic environment adversely. The nitrogen fertilizer effluents have been considered as serious pollutants as it has heavy metals, ammonia, urea, high pH and low DO (43, 44). Ground water contamination by nitrate is a growing problem throughout the world due to intensive use of fertilizers in agriculture (45), causes a number of health disorders, namely, methaemoglobinemia, gastric cancer, goitre, birth malformations, hypertension, etc (46).

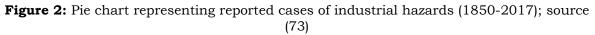
According to Sundaramoorthy and his co-workers (47), fertilizer industry is one of the major water consuming industry and responsible for water and soil contamination adequately. Ammonia, the main component of fertilizer, exists in two interconvertible forms in water i.e. unionized ammonia (more toxic) and ammonium ions (less toxic) and their ratio can be controlled by pH and temperature (48, 49). Heavy metals and other dissolved contaminants have been identified by EPA 2000 (50) as primary toxicant i.e. these are persistent, bioaccumulative and toxic.

An analysis of the effluent of a fertilizer industry situated in Sultanpur, Uttar Pradesh showed similar results to that of the same from other places. it was reported that the light brown effluent had higher pH, EC, BOD, COD, TDS, nitrogen, phosphate, sulphate content, low level of dissolved oxygen and presence of heavy metals (51-55).



**Figure 1:** Level of contamination in Rivers increases due to growth of industries and population. Contamination in rivers w.r.t. population and industrialization





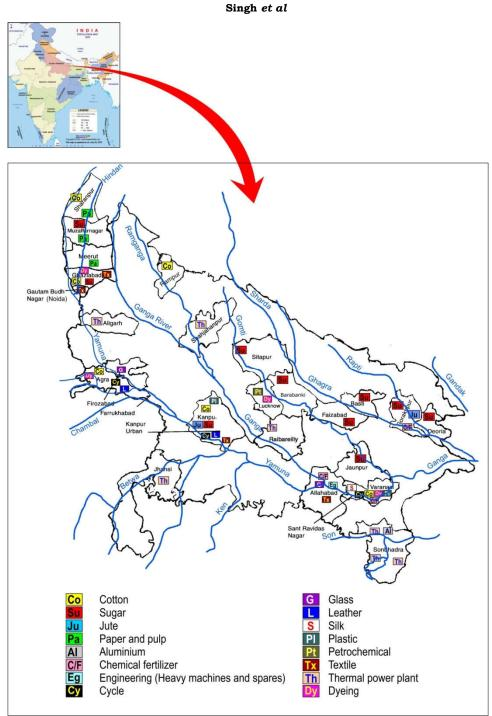


Figure 3: Distribution of industries along riverine system in Uttar Pradesh.

## **GLASS INDUSTRIAL EFFLUENT AS SOURCES OF WATER POLLUTION:**

Glass industry is one of the miscellaneous industries which generate polluting effluents (56). Sand or Silica(Si) or SiO<sub>2</sub> are the major constituent of glasses constituting about 70% further followed by carbonates of Ca, K, Na and Ba (57) and heavy metals for used for colouration.

Presence of High concentration of Alkalinity, COD, BOD, Chloride, Fluoride, Heavy metals (Fe, Pb, Cr, Cd and Ni) was reported from analysis of glass industry effluent situated in Firozabad, Uttar Pradesh (58, 59). Presence of lead may cause gastrointestinal tract, respiratory tracts, kidneys, and central nervous system disorders (60).

## THERMAL POWER PLANT EFFLUENT AS SOURCES OF WATER POLLUTION:

There are about more than 200 power plants in India out of which 116 are coal

based/thermal, 65 are gas based and 19 are diesel based. Thermal power plants solely produce 71% of electricity (61). Thermal pollution is hazardous as it results in increase in temperature due to discharge of warm water which causes subsequent changes such as depletion of dissolved oxygen and disruption in ecological balance of the medium in which these are released (62 - 64). Coal dust,  $CO_2$ , fly ash, chlorinated water and residues of heavy metals (Hg, Bi, As, Cr, Cu, Pb) are the main constituents of thermal power pollutants. (65, 66).

An adequate data is available in literature confirming the presence of fly ash heavy metals like Cr, Zn, Mn, Cu, Pb, Co and Ni in thermal power sludge, out of which Cr and Zn concentrations are the highest (67, 68). Javed (69) in his study on rivulet in Kashimpur, Aligarh which receives wastewater from thermal power plant (Harduaganj) reported the presence of heavy metals and their concentration in following order Cu> Zn> Mn> Ni> CO> Cr. Heavy metals not only get accumulated but also affect the metabolism of inhabiting species like fish, *Channa punctatus*. A common suggestion by a number of scientists working on this aspect is that the effluents should be treated, concentration of heavy metals and other contaminants minimised prior to its discharge (70 - 72).

## CONCLUSION

To cater the needs of increasing human population there has been a parallel growth in industries however this has posed a serious problem too. The accidental discharges and/or inadequate management of untreated effluent is one of the global concerns as disastrous effect on aquatic organisms exposed to these discharges are imminent. In Uttar Pradesh, most of the industries are situated along the bank of rivers and one of the major causes of their pollution is the discharge of untreated waste into these. Keeping this into account, Government of India has made it mandatory to treat the effluents prior to discharge, noncompliance draws heavy penalty. All such industries are expected to install a waste water treatment plant/unit so that the pollution due to discharge of sludge/effluents be minimized if not completely stopped.

### REFERENCES

- 1. N.Rosenberg and L.Birdzell,(1973). The Rise of the Western World, New York, Cambridge University Press 1973; vii + 171.
- 2. D.North and R.Thomas.(1986). How the West Grew Rich: The Economic Transformation of the Industrial World, New York, Basic Books.
- 3. P.K.Rai.(2008). Heavy Metal Pollution in Aquatic Ecosystems and its Phytoremediation using Wetland Plants- An eco-sustainable approach, International Journal of. Phytoremediation, Pp 133-160.
- 4. M.Nair, (2005). Bhopal Gas Tragedy A Social, Economic, Legal and Environmental Analysis, Pp 17. http://dx.doi.org/10.2139/ssrn.1977710.
- 5. R.Varma and D.R.Varma, (2005). The Bhopal Disaster of 1984,Bulletein of Science and Technological Society, Vol 25, Issue 1: Pp 37-45.https://doi.org/10.1177%2F0270467604273822.
- 6. A.RahmanH.K.Lee and M.A.Khan, (1997). Domestic water contamination in rapidly growing megacities of Asia: Case of Karachi, Pakistan, Environmental Monitoring and Assessment, Vol 44, Number 1-3, Pp 339-360. https://doi.org/10.1023/A:1005747732104.
- R.R.Mohammad and V.Alipoor, (2012). The Determination of LC50 and Bioconcentration of Mercuric Chloride (HgCl2) in (Esoxlucius), World Journal of Applied Sciences, Vol 17, Number 6, Pp 735-738.
- 8. S.N.Sinha, M.Biswas, D.Paul and S.Rahaman, (2011). Biodegradation potential of bacterial isolates from tannery effluent with special reference to hexavalent chromium, Biotechnology Bioinformatics and Bioengenireeing, Vol1, Pp 381-386.
- 9. M.Sharma and S.Chaudhry, (2015). Impact of Industrial Pollution on Yamuna River: A Review, Pp 512-521.doi: 10.13140/RG.2.1.3632.8401.
- D.Paul, (2017). Research on heavy metal pollution of river Ganga: A review, Annals of Agrarian Science, Vol 15, Number 2, Pp 278-286. https://doi.org/10.1016/j.aasci.2017.04.001
- 11. K.Biswas, D.Paul, S.N.Sinha, (2015). Prevalence of multiple antibiotic-resistant coliform bacteria in the water of river Ganga, Frontiers in Environmental Microbiology, Vol 1, Pp 44-46. doi: 10.11648/j.fem.20150103.12
- M.Jaishankar, T.Tseten, N.Anbalagan, B.B.MathewandK.N.Beeregowda, (2014). Toxicity, mechanism and health effects of some heavy metals, InterdisciplineryToxicology, Numer7, Pp 60-72. doi: 10.2478/intox-2014-0009

- 13. A.G.Vaishaly, B..MathewandN.B.Krishnamurthy, (2015). Health effects caused by metal contaminated ground water, International Journal of Advanced Research in Sciences, Vol 1, Pp 60-64.
- 14. E.E.Wohl, (2011). A world of rivers: environmental change on ten of the world's great rivers, Chicago: University of Chicago Press.
- 15. IANS. New Delhi updated: Apr 17.2012. Retrieved on 15/05/2018 from https://web.archive.org/web/20150909164088/http;//www.hindustantimes.com/newdelhi/gan ga-recieves-2-900-million-ltrs-of -sewage-daily/article1-842037.aspx.
- 16. Bureau of Indian Standards (BIS), (2009). Indian Standard Drinking water specification (IS; 10500).
- A.HaddisandR.Devi, (2008). Effect of effluent generated from coffee processing plant on the water bodies and human health in its vicinity, Journal of Hazardous Materials, Vol 152, Pp 259–262. doi: 10.1016/j.jhazmat.2007.06.094.
- D.A.Khan, M.M.Bhatti, F.A.Khan, S.T.Naqvi and A.Karam, (2008). Adverse effects of pesticides residues on biochemical markers in Pakistani tobacco farmers, International Journal of Clinical and Experimental Medicine, Vol 1: Pp 274–82. PMID: 19079663.
- 19. A.K.Verma, R.R.Dash and P.Bhunia, (2012). A review on chemical coagulation/flocculation technologies for removal of colour from textile wastewaters, Journal of Environmental Management, Vol 93, Number 1, Pp 154-168. https://doi.org/101016/j.jenvam.2011.09.012.
- N.Tufekei, N.SivriandI.Toroz, (2007). Pollutants of textile industry wastewater and assessment of its discharge limits by water quality standards, Turkish Journal of Fish Aquatic Sciences, Number 7, Pp 97-103. http://www.trjfas.org/uploads/pdf\_319.pdf
- 21. P.Manikandan, P.N.Palanisamy, R.Baskar, P.SivakumarandP.Satakshisharmila, (2015). Physicochemical analysis of textile industrial effluents from Tripur city, TN, India, International Journal ofAdvvancedReserch in Scienceand Engineering, Vol 4, Number 2, Pp 93-104.
- 22. A.M.Talarposhti,T.Donelly and G.K.Anderson, (2001). Colour removal from a stimulated dye wastewater using a two-phase anaerobic packed bed reactor, Water Resources, Volume 35, Pp 425-432. PMID: 11228995.
- P.Kumar, B.Prasad,I.M.MishraandS.Chand, (2007). Catalytic thermal treatment of desizing wastewaters, Journal ofHazardousMaterials,Vol149, Number 1, Pp 26-34. PMID: 17459578. doi: 10.1016/j.jhazmat.2007.03.051.
- 24. H.M.Pinheiroa, E.TouraudbandO.Thomasb, (2004). Aromatic amines from azo dye reduction: status review with emphasis on direct UV spectrophotometric detection in textile industry wastewaters, Dyes and Pigments, Vol 61, Pp 121–139. doi:10.1016/j.dyepig.2003.10.009
- 25. Production of sugar in Uttar Pradesh, Retrieved on 12/05/2018, From https://www.google.co.in/url?sa=t&source=web&rct+j&url=http://shodhganga.inflibnet.ac.in/jsp ui/bitstream/10603/133402/10/10\_chapter%25204.pdf&ved=2ahUKEwjeoYaXsYnbAhXCrY8KH YIRAzkQFjACegQIAxAB&usg=AOvVaw31-ac9e1qE\_3oPj35PsAsd.
- 26. A.N.Moses, N.N.Destaings, N.E.MasindeandJ.Miima, (2010). Effluent Discharge by Mumias Sugar Company in Kenya: An empirical investigation of the pollution of River Nzoia Sacha, Journal of Environmental Studies, Pp 1-30. https://pdfs.semanticscholar.org/84c7/ed9f608ce0a6503002f842fdf976d9efeccf.pdf?\_ga=2.1068 03904.259052060.1533635806-1941057369.1533635806
- 27. M.C.Agale, N.G.Patel and A.G.Patil, (2013). Impact of sugar industry effluents on the quality of groundwater from Dahiwad Village, District Dhule (M.S), Archives of Applied Sciences and Research, Vol 5, Number 2, Pp 58-50. Available at http://www.scholarsresearchlibrary.com/articles/impact-of-sugar-industry-effluents-on-the-quality-of-ground-water-from-dahiwad-village-distdhulems.pdf
- 28. A.R.Memon, S.A.SoomroandA.K.Ansari, (2006). Sugar industry effluent- characteristics and chemical analysis, Journal of Applied Environmental Sciences, Vol 1, Number 2, Pp 152-157.
- 29. N.Manivasakam, (1987). Industrial effluents origin, characteristics, effects, analysis and treatment, Sakthi publications, Kovaipudur, Coimbatore, India.
- 30. S.SamuelandS.M.Muthukkaruppam, (2011). Physico-chemical analysis of sugar mill effluent, contaminated soil and its effect on seed germination of paddy (Oryza sativa L.), Archives ofInternational Journal of Pharmacology and Biology, Vol 2, Number 5, Pp 1469-1472.
- 31. P.M.Ayyasamy, R.Yasodha, S.Rajakumar, P.P.Lakshamana, P.K.S.M.RahmanandS.Lee, (2008). Impact of sugar factory effluent on the growth and Biochemical characteristics of terrestrial and aquatic plants, Bulletin of Environmental Contamination and Toxicology, Vol 81, Pp 449-454.https://doi.org/10.1007/s00128-008-9523-5
- 32. Y.T.Sumathi, L.K.Wang, Y.T.HungandH.H.Yapijakis, (2006). Treatment of pulp and paper mill wastes. In: waste treatment in the process industries, Eds: Lo, Taylor &Francis 084937233 USA, Pp 453-497

- 33. V.P.Kesalkar, I.P.Khedikar and A.M.Sudame, (2012). Physico-chemical characteristics of wastewater from Paper Industry, International Journal ofEngineeringResources, Vol 2. Number 4, Pp137-143. Available at www.ijera.com/papers/Vol2\_issue4/S24137143.pdf
- 34. S.N.Liss and P.A.Bicho, (1997). Microbiology and biodegradation of resin acids in pulp mill effluents: a mini review, Cannadian Journal of Microbiology, Vol 75, Pp 599-611. PMID: 9246738.
- 35. Pokhrel and T.Viraraghvan, (2004). Treatment of pulp and paper mill wastewater- a review, Science of Total Environment, Vol 333, Pp 37-58. https://doi.org/ 10.1016/j. scitotenv.2004.05.017
- 36. Dioxins and their effects on human health, (2014).World Health Organization, Retrieved on 07/08/2018, Fromhttp://www.who.int/en/news-room/fact-sheets/detail/dioxins-and-their-effects-on-human-health
- 37. A.Bhatngar, (2015). Assessment of physico-chemical characteristics of paper industry effluents, Rasayan Journal of Chemistry, Vol 8, Number 1, Pp 143-145. Available at: http://rasayanjournal. co.in/vol-8/issue-1/23\_Vol.8,%20No.1,%20143-145,%20Jan.-March,%202015\_RJC-1216.pdf
- P.Tripathi, V.Kumar, G.Joshi, S.P.Singh, S.Panwar and S.Nithani, (2013). A comparative study of physico-chemical properties of pulp and paper mill effluent, Journalof Engineering and Research Applications, Vol 3, Number 6, Pp 811-818. Available at: http://www.ijera.com/papers/Vol3\_issue6/EH36811818.pdf
- 39. J.Giri, A.Srivastava, S.P.Pachauri and P.C.Srivastava, (2014). Effluents from paper and pulp industries and their impact on soil properties and chemical composition of plants in Uttarakhand, India, Journal of Environmental Waste Management, Vol 1, Number 1, Pp 026-030.
- 40. A.Sharma andA.Ramotra, (2014). A physico-chemical analysis of paper industry effluents in Jammu city (J& K). International Journal of Science and Research, Vol 4, Number 10, Pp 1-4. Available at: http://www.ijsrp.org/research-paper-1014/ijsrp-p3490.pdf
- 41. M.K.Ahirwar, G.S.Gupta, N.Nirar and P.Ahirwar, (2015). Monitoring of physico-chemical parameters of effluent release from orient paper mill, Amalai and Son river on Shahdol district, M.P, International Journal of Innovative Research & Development, Vol 4, Number 11, Pp 28-38.
- 42. Indian Fertilizer Sector at A Glance, Retrieved on 06/07/2018,fromhttps://krishijagran.com/farm-data/indian-fertilizer-sector-at-a-glance/
- 43. G.Gangbazo, A.R.Pesant, G.M.Barnett, J.P.Chaurest and C.C.Cluis, (1995). Water contamination by ammonium nitrogen following the spreading of hog manure and mineral fertilizers. Journal of Environmental Quality, Vol 24, Pp 420 425.
- 44. V.Palanivelu, K.E.Vijayavel and M.P. Balasubramaniam, (2005). Impact of fertilizer (urea) on oxygen consumption and feeding the fresh water fish Oreochromis mossambicus, Environmental Toxicology and Pharmacology, Vol 19. Pp 351-355. https://doi.org/10.1016/j.etap.2004.09.001
- 45. C.D.A.McLay, R.Dragten, G.Sparling and N.Selvarajah, (2001). Predicting groundwater nitrate concentrations in a region of mixed agricultural land use. Environmetal Pollutants, Vol 115, Pp 191-204. http://dx.doi.org/10.1016/S0269-7491(01)00111-7
- 46. D.Majumdar and N.Gupta, (2000). Nitrate pollution of groundwater and associated human health disorders, Indian Journal of Environmental Health, Vol 42, Number 1, Pp 28-39. Available at: http://www.academia.edu/1029029/Nitrate\_pollution\_of\_groundwater\_and\_associated\_human\_h ealth\_disorders.
- 47. P.Sundaramoorthy, S.Saravanan, A.Subraman and A.S.Laashmanachary, (2000). Toxicity effect of fertilizer factory effluent on seed germination and seedling growth of some agricultural crops, PollutionResources, Vol 19, Number 4, Pp 529-533.
- 48. B.J.Wicks, R.Joensen, Q.Tang and D.J.Randall, (2002). Swimming and Ammonia toxicity in Salmonids: the effect of sub lethal ammonia exposure on the swimming performance of coho salmon and the acute toxicity of ammonia in swimming and resting rainbow trout, Aquatic Toxicology, Vol 59, Pp 55-69. PMID: 12088633.
- 49. E.Capkin, S.Kayis, H.Boran and I.Altinok, (2010). Acute toxicity of some agriculture fertilizers to Rainbow Trout, Turkish Journal of Fisheries and Aquatic Sciences, Vol 10, Pp 19-25. Available at: http://www.trjfas.org/uploads/pdf\_372.pdf
- 50. EPA, (2000). Nutrient criteria technical guidance manual-rivers and streams, EPA/625/R-95/008, Washington DC.
- P.P.Singh, M.Mall and J.Singh (2006). Impact of fertilizer effluent on seed germination, seedling growth and chlorophyll content on gram (Ciceraeritenum), Journal of Environmental Biology, Vol 27, Number 1, Pp 153-156. Available at: https://pdfs.semanticscholar.org /c3ab/7161cd02851 b0a572793aeeab6137ebf9f01.pdf
- 52. A.Yadav, S.Neraliya and A.Gopesh, (2007). Acute Toxicity levels and Ethological Responses of Channastriatus to Fertilizer Industrial Wastewater, Journal of Environmental Biology, Vol 28, Number 2, Pp 159-162. Available at: http://www.jeb.co.in/journal\_issues /200704\_apr07 /paper\_01.pdf

- O.Obire, A.Ogan and R.N.Okigbo, (2008). Impact of fertilizer plant effluenton water quality, International Journal of Environmental Science and Technology, Vol 5, Number 1, Pp 107-118. doi: 10.1007/BF03326003.
- 54. A.Kaur, S.Vats, S.Rekhi, A.Bhardwaj, J.Goel, R.S.Tanwar andK.K.Gaur, (2010). Physico-chemical Analysis of the Industrial Effluents and their Impact on the Soil Microflora, Proceedings of Environmental Sciences, Vol 2, Pp 595-599. doi.org/10.1016/j.proenv.2010.10.065.
- 55. U.Younas, S.Iqbal, A.Saleemand M.Iqbal, (2017) . Fertilizer industry effluents: physico-chemical characterisation and water quality parameters evaluation, Acta EcologicaSinica, Vol 37, Pp 236-239. https://doi.org/10.1016/j.chnaes.2017.02.002
- 56. S.Manjula, (2016). Water Pollution by Industries: Causes and Consequences, The World Journal on Juristic Polity, Vol 2, Number 3, Pp 1-6. Available at: http://jurip.org/water-pollution-industries-causes-consequences/
- 57. https://www.greenrhinoenergy.com/solar/technologies/solar\_glass.php.Retri. on: 29/06/2018.
- K.Singh and R.V.John, (2010). Physico-chemical characteristics of glass industries waste water in Firozabad district (U.P), India, Journal of IndustrialPollution Control, Vol 26, Number 1, Pp 39-42.
- 59. V.Kumar, S.Srivastava, V.Tomar, R.Thakur, J.SinghandA.Chopra, (2016). Impact of Glass Industry Effluent Disposal on Soil Characteristics in Haridwar Region, India, Journal of Environmental Health Sciences, Vol 2, Pp 1-10. doi: 10.15436/2378-6841.16.923.
- 60. O.Ademuyiwa, R.N.Ugbaja, S.O.Rotimi, E.Abam, B.S.Okediran, O.A.Dosumu and B.O.Onunkwor, (2007). Erythrocyte acetylcholinesterase activity as a surrogate indicator of lead-induced neurotoxicity in occupational lead exposure in Abeokuta, Nigeria, Environmental Toxicology and Pharmacology, Vol 24, Pp 183–188. doi.org/10.1016/j.etap.2007.05.002
- 61. ListofpowerstationsinIndia, Retrieved on 10/06/2018. Available at https:// en.m. wikipedia .org/wiki/ List of power stations in India
- 62. T.V.Ramachandra, P.B.Sudarshan, D.M.Mahapatra andG.Krishnadas, (2012). Impact of indiscriminate disposal of untreated disposal of untrated effluents from thermal power plant on water resources, Indian Journal of Environmental Protection, Vol 32, Number 9, Pp 705-718. Available at http://wgbis.ces.iisc.ernet.in/energy/water/paper/ijep water resources/ introduction. htm
- 63. Y.H.Rao and K.Ravindranathan, (2013). Thermal and Heavy Metal Pollution Assessment in Near By Water Bodies of Vijayawada Thermal Power Station, Asian Journal of Chemistry, Vol 25, Number 3, Pp 1547-1554.
- 64. S.M.Sonwane, (2015).Impact of effluent discharge from thermal power station on status of fish species of river Tapi at Bhusawal, District Jalgaon Maharashtra, IOSR Journal of Environmental Science and Toxicology in Food Technology, Vol 9. Number 7, II, Pp 63-72. doi: 10.9790/2402-09726372
- 65. S.Dai, D.Renand C.L.Chou, R.B.Finkelman, V.V.Seredin and Y.Zhou, (2011) . Geochemistry of trace elements in Chinese coals: a review of abundances, genetic types, impacts on human health, and industrial utilization, International Journal of Coal Geology, Vol 94, Pp 3-21.
- 66. F.Haneef, (2016). Quantitative Assessment of Heavy metals in COAL-Fired power plant waste water, MATTER: International Journal of Science and Technology, Vol 2, Number 1, Pp 135-149. doi:https://dx.doi.org/10.20319/Mijst.2016.s21.135149
- 67. E.O.Adaikpoh, G.E.Nwajei and J.E.Ogala, (2006). Heavy metals concentrations in coal and sediments from river Ekulu in Enugu, Coal city in Nigeria, Journal of AppliedSciciencesof Environmental Management, Vol 9, Number 3, Pp 5-8.doi: 10.4314/jasem.v9i3.17343
- 68. S.Sushil, V.S.Batra, (2006). Analysis of fly ash heavy metal content and disposal in three thermal power plants in India, Fuel, Vol 85, Pp 17-18. https://doi.org/10.1016/j.fuel.2006.04.031.
- 69. M.Javed and N.Usmani, (2015). Stress response of biomolecules (carbohydrate, protein and lipid profiles) in fish Channa punctatus inhabiting river polluted by thermal power plant effluent, Saudi Journal of Biological Sciences, Pp 237-242. https://doi.org/10.1016/j.sjbs.2014.09.021
- 70. C.Rajarshi andM.Anita, (2009). Mutagenicity and Genotoxicity of Coal fly ash water leachate, Ecotoxicology and Environmental Safety, Vol 72, Pp 838-842. https://doi.org/10.1016/j.ecoenv.2008.09.023
- 71. A.Prashant, M.Anugya, P.Rajiv, M.Kumar andS.K.Tripathi, (2010). Assessment of Contamination of soil due to heavy metals around coal fired thermal power plants at Singrauli region of India, Bulletin of Environmental Contamination and Toxicology, Vol 85, Pp 219-223. https:// doi.org/10.1007/s00128-010-0043-8.
- 72. S.Kumar, D.Katoria and D.Sehgal, (2013). Environmental Assessment of Thermal Power Plant for Sustainable Development, International Journalof Environmental Engineering and Management, Vol 4, Number 6, Pp 67-572. Available at https://www.ripublication com/ijeem\_spl/ijeemv4n6\_09.pdf

- 73. Reported cases of industrial hazards, Retrieved on 02/05/2018, From https://www.google. co.in/search?ei=5cNpW8u1KcuDvQTM5poI&q=reported+industrial+hazards+throughout+the+wor ld&oq=reported+industrial+hazards+throughout+the+world&gs\_l=mo.
- 74. List of 27 Major Industries of India, Retrieved on 15/08/2018, Fromhttp://www.preservearticles. com/2012011921275/list-of-27-major-industries-of-india.html.
- 75. Tariq, A.Muhammad, M.ShahandZahir, (2006). Characteristics of industrial effluents and their possible impacts on quality of underground water, Soil and Environment, Vol 25, Number 1, Pp 64-69. Available at https://www.researchgate.net/publication/267683275\_Characteristics\_of\_industrial\_effluents\_a nd\_their\_possible\_impacts\_on\_quality\_of\_underground\_water
- 76. B.I.Islam, A.E.Musa, E.H.Ibrahim, A.Salma, A.Sharafa and M.E.Babiker, (2014). Evaluation and Characterization of Tannery Wastewater. Journal of Forest Products & Industries, Vol 3, Number 3, Pp 141-150
- 77. A.Santos, B.A.N.Teixeira, J.A.M.Agnelli and S.Manrich, (2005). Characterization of effluents through a typical plastic recycling process: An evaluation of cleaning performance and environmental pollution, Resource Conservation and Recycling, Vol 45, Pp 159-171. doi: 10.1016/j.resconrec.2005.01.011.
- 78. R.A.Suleimanov, (1995). Conditions of waste fluid accumulation at petrochemical and processing enterprises and processing enterprises and prevention of their harm to water bodies, Meditsina Trudai Promyshlennaia Ekologiia, Vol12. Pp 31-36. PMID: 8673384.